Researcher Group Overview Report - PPG-DIBICT

PPG-DIBICT 2017 to 2020

Overall research performance

Entity: PPG-DIBICT · Year range: 2017 to 2020 · Data source: Scopus, up to 07 Apr 2021 ·

183 **v** 16 **v** 1.71

Scholarly Output 🔅 Researchers Field-Weighted Citation Impact 📚

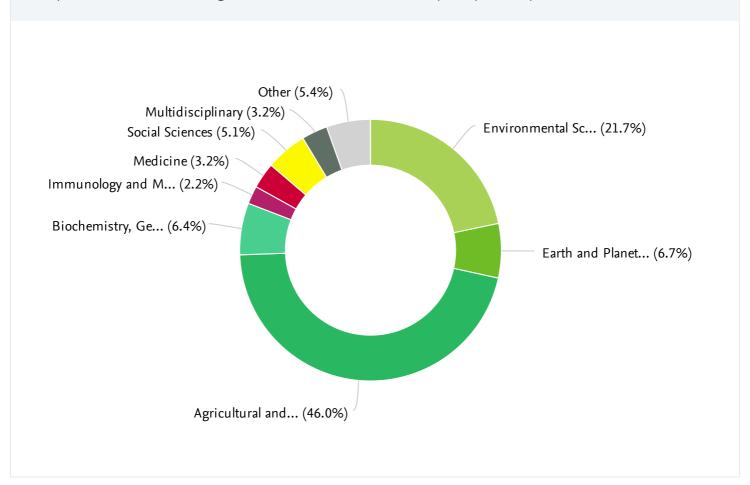
44.8% Open Access

1,176 6.4

Citation Count 💲 Citations per Publication 📚

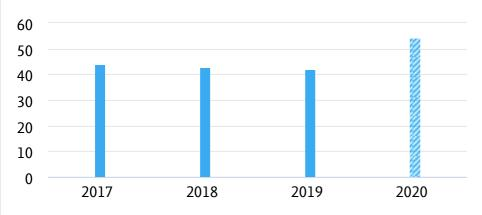
Publications by Subject Area

Entity: PPG-DIBICT · Year range: 2017 to 2020 · Data source: Scopus, up to 07 Apr 2021 ·



Scholarly Output

Entity: PPG-DIBICT · Year range: 2017 to 2020 · Data source: Scopus, up to 07 Apr 2021 ·



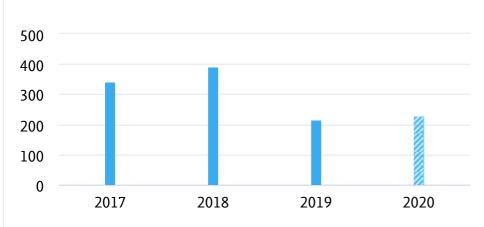
183

number of publications by authors in PPG-DIBICT

Incomplete year

Citation Count

Entity: PPG-DIBICT · Year range: 2017 to 2020 · Data source: Scopus, up to 07 Apr 2021 ·



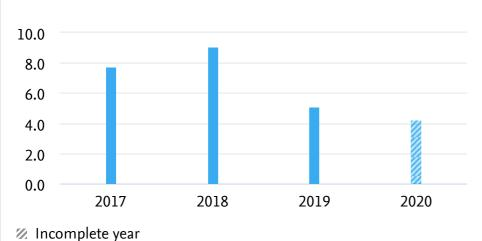
1,176

number of citations received by publications in PPG-DIBICT

Incomplete year

Citations per Publication

Entity: PPG-DIBICT · Year range: 2017 to 2020 · Data source: Scopus, up to 07 Apr 2021 ·



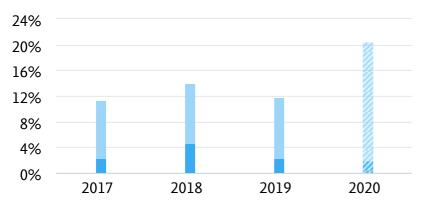
6.4

average number of citations per publication in PPG-DIBICT

Outputs in Top 10% Citation Percentiles (field-weighted)

Entity: PPG-DIBICT · Year range: 2017 to 2020 · Data source: Scopus, up to 07 Apr 2021 ·

Share of publications in PPG-DIBICT that are among the most cited publications worldwide **field-weighted**



27 (14.8%)

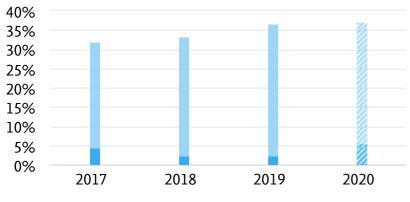
number of publications in the top 10% most cited publications worldwide

- % publications in top 10% most cited
- % publications in top 1% most cited
- Incomplete year

Publications in Top Journal Percentiles by CiteScore Percentile

Entity: PPG-DIBICT · Year range: 2017 to 2020 · Data source: Scopus, up to 07 Apr 2021 ·

Share of publications in PPG-DIBICT that are in the top journals by CiteScore Percentile



63 (34.8%)

number of publications in the top 10% journals by CiteScore

- % publications in top 10% journals
- % publications in top 1% journals
- Incomplete year

Collaboration

Entity: PPG-DIBICT · Year range: 2017 to 2020 · Data source: Scopus, up to 07 Apr 2021 ·

Scholarly Output in PPG-DIBICT, by amount of international, national and institutional collaboration

Metric		Scholarly Output	Citations	Citations per Publication	Field- Weighted Citation Impact
International collaboration	45.9%	84	847	10.1	2.70
Only national collaboration	46.5%	85	279	3.3	0.84
Only institutional collaboration	7.1%	13	49	3.8	1.08
Single authorship (no collaboration)	0.6%	1	1	1.0	0.54

Academic-Corporate Collaboration

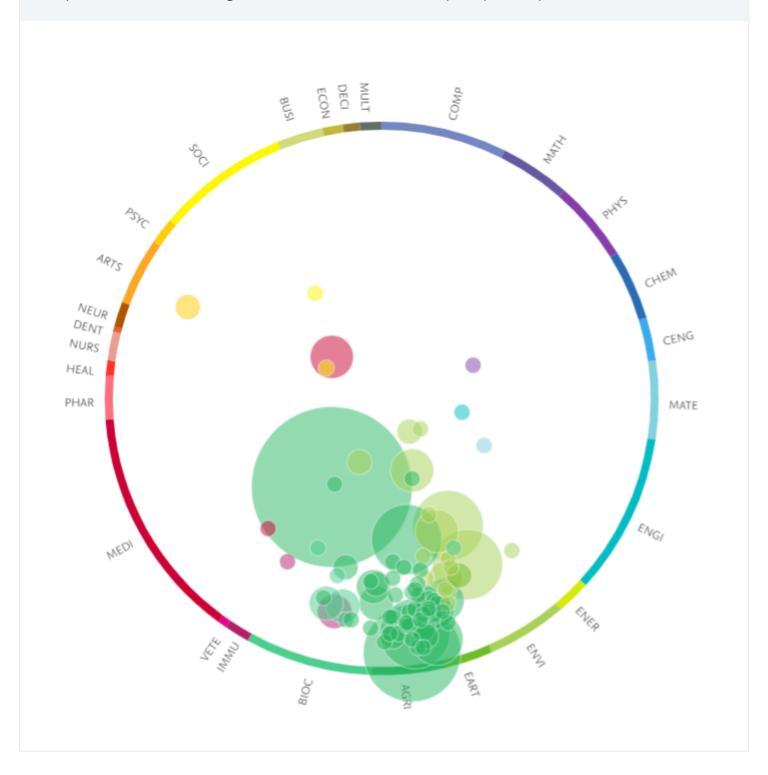
Entity: PPG-DIBICT · Year range: 2017 to 2020 · Data source: Scopus, up to 07 Apr 2021 ·

Scholarly Output in PPG-DIBICT with both academic and corporate author affiliations

Metric		Scholarly Output	Citations	Citations per Publication	Field- Weighted Citation Impact
Academic- corporate collaboration	2.7%	5	162	32.4	6.54
No academic- corporate collaboration	97.3%	178	1,014	5.7	1.57

Topics

Entity: PPG-DIBICT · Year range: 2017 to 2020 · Data source: Scopus, up to 07 Apr 2021 ·



_	
IΩ	DICS
10	PICS

COMP	Computer Science	PHAR	Pharmacology, Toxicology and
MATH	Mathematics		Pharmaceutics
PHYS	Physics and Astronomy	HEAL	Health Professions
CHEM	Chemistry	NURS	Nursing
CENG	Chemical Engineering	DENT	Dentistry
MATE	Materials Science	NEUR	Neuroscience
ENGI	Engineering	ARTS	Arts and Humanities
ENER	Energy	PSYC	Psychology
ENVI	Environmental Science	SOCI	Social Sciences
EART	Earth and Planetary Sciences	BUSI	Business, Management and
AGRI	Agricultural and Biological Sciences		Accounting
BIOC	Biochemistry, Genetics and Molecular	ECON	Economics, Econometrics and Finance
	Biology	DECI	Decision Sciences
IMMU	Immunology and Microbiology	MULT	Multidisciplinary
VETE	Veterinary		
MEDI	Medicine		

Topics

Entity: PPG-DIBICT \cdot Year range: 2017 to 2020 \cdot Data source: Scopus, up to 07 Apr 2021 \cdot

	By this Gr Researc	=	Worldwide	
		Field- Weighted		
	Scholarly	Citation	Prominence	
Topic	Output	Impact	percentile	
Ethnobotany; Traditional Knowledge; Caryocar Coriaceum T.10553	17	0.83	93.925	
Pentatomidae; Heteroptera; Cydnidae T.7160	10	0.82	66.061	
Cultural Ecosystem Services; Service Value; Natural Capital T.2046	7	1.90	99.936	
Leptodactylidae; Hylidae; Anura T.2234	7	1.70	85.398	
Microplastics; Marine Debris; Litter T.4380	7	2.41	99.986	
Arapaima; Brachyplatystoma; Freshwater Fisheries T.23546	7	1.07	82.596	
Eucinostomus; Sphoeroides Testudineus; Diapterus T.18511	5	0.30	75.543	
Functional Diversity; Plant Communities; Ecosystem Stability T.1364	4	15.10	99.850	
Marine Protected Areas; Marine Parks; Small- scale Fisheries T.1706	4	1.23	99.160	

pics			
	By this Group of Researchers		Worldwide
		Field- Weighted	
	Scholarly	Citation	Prominence
Торіс	Output	Impact	percentile
Brazilian Amazon; Tropical Deforestation; Forest Cover	4	1.61	99.445
T.3433			